

FIRE MAGIC[®] BRINGS OUT THE BEST IN YOUR GRILLING

FIREMACIC

ie, ie,

Family owned and crafted in America, Fire Magic[®] is the name trusted by true grilling enthusiasts for over 80 years. With an extensive product line, versatile cooking options, enhanced durability and superior design innovations, Fire Magic[®] is the finest performing grill on the market and a shining centerpiece for a lifetime of special moments shared with family and friends.




BUILT WITH PASSION. OWNED WITH PRIDE.

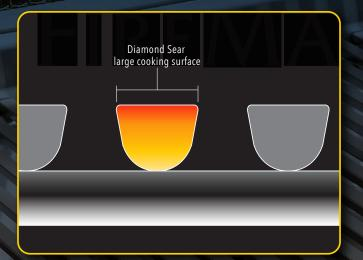
Fire Magic[®] grills are made by people who demand the best, for people who demand the best. Every Fire Magic[®] grill is manufactured in our U.S. production facility and held to the strictest quality standards and the highest performance metrics. Using state-of-the-art technology, guided by the watchful eye and careful hand of master craftsmen, and backed by the industry's best warranty, our grills are an investment to be enjoyed for years to come.

BEAUTIFULLY DESIGNED. BULLET PROOF TOUGH.

Constructed entirely of the finest quality, heavy-gauge 304 stainless steel with unsurpassed attention to the most precise detail in design and construction, Fire Magic[®] grills are the most elegant and durable barbecue grills available. They are engineered to perform at the highest temperature for the longest time of any outdoor barbecue grill. Our exclusive advanced heat distribution system, searing options, smoking capability, rotisserie, and charcoal grilling features allow you to grill any meal imaginable with ease and exceptional results. Fire Magic will keep you grilling and the neighbors talking for years to come.



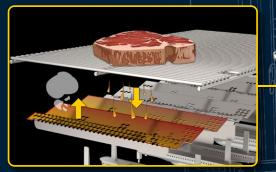
Diamond Sear Cooking Grids*

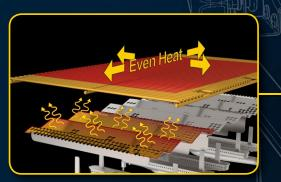


- Diamond Sear cooking grids promote more optimal heat transfer to food. Their shape with angled sides improves the flow of heat to the cooking surface.
- Diamond Sear cooking grids are easier to cook on as foods stick less to the cooking surface than round cooking grids.
- Diamond Sear cooking grids have more contact surface than round grids. This provides more points of contact that help to sear your meat better and faster.
- More efficient heat transfer and quicker cooking result in less use of gas.

U.S. Patent No.: D857,453 & D862,984

Advanced Heat Distribution System





Zone Flavor Grids

- Heavy gauge stainless steel flavor grids minimize flare ups, provide quick and even heat distribution, and flavor food by vaporizing juices.
- Designed to provide distributed heat to the cooking grids; they don't retain or block heat from rising.
- Integrated Zone Separators create zones for cooking varied foods at different temperatures.
- Easy to clean and maintain.
- Simple to remove when rotisserie cooking (for largest rotisserie area).



Largest Cooking Area

With Standard and Standard Standard

Fire Magic grills provide more cooking area than other grills and more BTU's per square inch of cooking surface.



Cast Stainless Steel "E" Burners • 1/4" thick cast stainless steel burners weighing up to 12 lbs. each.


- Precision porting cast to be evenly spaced on each burner.
- An internal baffling system and carry over slots designed for ease of lighting, and balancing flame and heat; to provide well distributed heat, on high or low in each burner.

ECHELON W DIAMOND SERIES

Echelon Diamond Series

FIREMAGIC

When only the best will do, our top of the line Fire Magic Echelon Diamond combines the ultimate in performance, beauty, and innovation. With sleek lines, a unique contoured face, state-of-the-art features such as hot surface ignition, blue back-lit knobs, and an optional Magic View Window, Echelon Diamond defines luxury in grilling.



Seamless, 90° hood w/ Spring Assist



Premium, High Efficiency Backburner with Rotisserie Kit



Diamond Sear Cooking Grids



Zone Flavor Grids



Charcoal / Smoker Basket



IIIIIIIIIIIIIIIII

FIREMAGIC

annon an annous








Dual Position Warming Rack



Hot Surface Ignition



Contoured Face w/ Back-Lit Knobs




Cast Stainless Steel Burners



Digital Thermometer

Care



Easy-to-Use Drip Tray w/ Aluminum Liner



Meat Probe with Storage Box


Echelon Diamond Series | Feature Highlights



Diamond Sear Cooking Grills*

All 304 stainless steel cooking grids provide more optimal cooking surface for even heat and great searing.

*U.S. Patent No.: D857,453 & D862,984



Cast Stainless Steel Burners

1/4" thick cast stainless steel "E" burners for consistent, even heat and a lifetime of durability.



Zone Flavor Grids

16-gauge stainless steel flavor grids are engineered for durability, even heat distribution, and reduced flare-ups.



Digital Thermometer

Illuminated chromed digital thermometer with meat probe, timer, and alarm settings for precise grilling.



Angled Interior Halogen Lights

12 Volt angled halogen lights make evening grilling a breeze.



Hot Surface Ignition

Hot surface electronic ignition provides reliable lighting for every meal. Requires 120 Volt AC power supply.

Echelon Diamond Series | Feature Highlights



Contoured Face w/ Back-lit Knobs

Smooth, seamless lines with polished highlights that feature back-lit knobs (at 41°) with comfort touch grips and flame icons for convenience.



Adjustable, Dual Position Warming Rack

Dual position stainless steel warming rack for easier use and storage.



Charcoal / Smoker Basket

Included with all Echelon Diamond Grills. Great tool for charcoal grilling and smoking.



Easy-to-Use Drip Tray

Large capacity drip tray with ball bearing glides for smooth open and close.



High Efficiency Backburner w/ Rotisserie Kit

Recessed premium backburner uses less BTU's to generate even, efficient high heat for rotisserie cooking. Includes complete rotisserie kit with super heavy duty motor, stainless steel spit rod, counter-balance, meat prongs, and polished stainless steel cover.



Meat Probe With Storage Box

Meat probe included with all Echelon digital grills and features a braided stainless steel sleeve and decorative wood box.

Echelon Diamond Series | E1060i Built-In Grill





E1060i-8E1N w/ Digital Thermometer



E1060i-8E1N-W w/ Digital Thermometer & Magic View Window



E1060i-8EAN w/ Analog Thermometer



E1060i-8EAN-W w/ Analog Thermometer & Magic View Window

Echelon E1060i, 48" Built-In Grill

E1060i-8E1N*-W (optional Magic View Window shown)

KEY FEATURES

- Heavy duty, patented Diamond Sear cooking grids
- Cast stainless steel "E" burners
- Heavy gauge stainless steel dual position, adjustable warming rack
- Heavy gauge all stainless steel Zone Flavor Grids
- Push-to-Light Hot Surface Electric Ignition system w/ flash tubes
- Angled halogen 12 Volt internal oven lamps
- Contoured control panel w/ bright polished trim & polished, back-lit knobs
- Digital chrome meat & grill thermometer in control panel or angled analog thermometer in lid measuring up to 1000° F
- Seamless double wall 90° hood with feather-lite easy Lift Lid
- Recessed, premium high efficiency rotisserie **Backburner**

KEY FEATURES (continued)

- Charcoal/Smoker Basket included with all Echelon grills
- Optional infrared sear burner
- Optional Magic View Window in lid
- Custom personalized name plate

SPECIFICATIONS

- Primary cooking surface: 48" x 22" (1,056 sq. in.)
- Warming rack surface: 48" x 8" (344 sq. in.)
- Main burners: 112,000 BTU's
- Backburners: 22,000 BTU's (11,000 x 2)
- Cut-out dimensions: 50"w x 23½"d x 11½"h

Echelon E1060s, 48" Portable Grill

E1060s-8E1N*-62-W (optional Magic View Window shown)

- Primary cooking surface: 48" x 22" (1,056 sq. in.)
- Warming rack surface: 48" x 8" (344 sq. in.)
- Main burners: 112,000 BTU's
- Backburners: 22,000 BTU's (11,000 x 2)
- Single Side Burner: 15,000 BTU's



€CHELON Series



Single Side Burner Flush mounted on left side shelf with 15,000 BTU's burner and stainless steel grate.

Echelon E1060s, 48" Portable Grill

E1060s-8E1N*-51-W (optional Magic View Window shown)

- Primary cooking surface: 48" x 22" (1,056 sq. in.)
- Warming rack surface: 48" x 8" (344 sq. in.)
- Main burners: 112,000 BTU's
- Backburners: 22,000 BTU's (11,000 x 2)
- Power Burner: 60,000 BTU's





Power Burner 60,000 BTU's Power Burner with lid mounted on the left side.

*All models available in natural gas or propane (for propane, change **N** to **P** in the model number).


1

Echelon Diamond Series | E790i Built-In Grill





Optional Magic View Window



Optional Infrared Burner on the left side

Echelon E790i, 36" Built-In Grill **E790i-8E1N*-W** (optional Magic View Window shown)

KEY FEATURES

- · Heavy duty, patented Diamond Sear cooking grids
- Cast stainless steel "E" burners
- Heavy gauge stainless steel dual position, adjustable warming rack
- Heavy gauge all stainless steel Zone Flavor Grids
- Push-to-Light Hot Surface Electric Ignition system w/ flash tubes
- Angled halogen 12 Volt internal oven lamps
- Contoured control panel w/ bright polished trim & polished, back-lit knobs
- Digital chrome meat & grill thermometer in control panel or angled analog thermometer in lid measuring up to 1000° F
- Seamless double wall 90° hood with feather-lite easy Lift Lid
- Recessed, premium high efficiency rotisserie Backburner

KEY FEATURES (continued)

- Charcoal/Smoker Basket included with all Echelon grills
- Optional infrared sear burner
- Optional Magic View Window in lid
- Custom personalized name plate

SPECIFICATIONS

- Primary cooking surface: 36" x 22" (792 sq. in.)
- Warming rack surface: 36" x 8" (288 sq. in.)
- Main burners: 90,000 BTU's
- Backburner: 13,000 BTU's
- Cut-out dimensions: 37"w x 23½"d x 11½"h



E790i-8E1N w/ Digital Thermometer



E790i-8E1N-W w/ Digital Thermometer & Magic View Window



E790i-8EAN w/ Analog Thermometer



E790i-8EAN-W w/ Analog Thermometer & Magic View Window

*All models available in natural gas or propane (for propane, change ${f N}$ to ${f P}$ in the model number).

(12)

Echelon E790s, 36" Portable Grill

E790s-8EAN*-62-W (optional Magic View Window shown)

- Primary cooking surface: 36" x 22" (792 sq. in.)
- Warming rack surface: 36" x 8" (288 sq. in.)
- Main burners: 90,000 BTU's
- Backburner: 13,000 BTU's
- Side Burner: 15,000 BTU's



Echelon E790s, 36" Portable Grill

E790s-8E1N*-71-W (optional Magic View Window shown)

- Primary cooking surface: 36" x 22" (792 sq. in.)
- Warming rack surface: 36" x 8" (288 sq. in.)
- Main burners: 90,000 BTU's
- Backburner 13,000 BTU's
- Double Side Burner: 30,000 BTU's (15,000 x 2)



€CHELON ≪ DIAMOND SERIES



Single Side Burner Flush mounted on left side shelf with 15,000 BTU's burner and stainless steel grate.



Double Side Burner

The Double side burner offers precise flame control on each burner to prepare side dishes and sauces for your meal (Two [2] 15,000 BTU's burners). Includes stainless steel grids as well as removable stainless steel cover.

Echelon Diamond Series | E660i Built-In Grill



Echelon E660i, 30" Built-In Grill **E660i-8E1N*-W** (optional Magic View Window shown)

KEY FEATURES

- Heavy duty, patented Diamond Sear cooking grids
- Cast stainless steel "E" burners
- Heavy gauge stainless steel dual position, adjustable warming rack
- Heavy gauge all stainless steel Zone Flavor Grids
- Push-to-Light Hot Surface Electric Ignition system w/ flash tubes
- Angled halogen 12 Volt internal oven lamps
- Contoured control panel w/ bright polished trim & polished, back-lit knobs
- Digital chrome meat & grill thermometer in control panel or angled analog thermometer in lid measuring up to 1000° $\rm F$
- Seamless double wall 90° hood with feather-lite easy Lift Lid
- Recessed, premium high efficiency rotisserie **Backburner**

KEY FEATURES (continued)

- Charcoal/Smoker Basket included with all Echelon grills

Optional Magic View Window

Optional Infrared Burner on the left side

- Optional infrared sear burner
- Optional Magic View Window in lid
- Custom personalized name plate

SPECIFICATIONS

- Primary cooking surface: 30" x 22" (660 sq. in.)
- Warming rack surface: 30" x 8" (288 sq. in.)
- Main burners: 75,000 BTU's
- Backburner: 11,000 BTU's
- Cut-out dimensions: 31¼"w x 23½"d x 11½"h



E660i-8E1N w/ Digital Thermometer



E660i-8E1N-W w/ Digital Thermometer & Magic View Window



E660i-8EAN w/ Digital Thermometer



E660i-8EAN-W w/ Digital Thermometer & Magic View Window

*All models available in natural gas or propane (for propane, change ${\bf N}$ to ${\bf P}$ in the model number).

(14)

Echelon E660s, 30" Portable Grill

E660s-8E1N*-62-W (optional Magic View Window shown)

- Primary cooking surface: 30" x 22" (660 sq. in.)
- Warming rack surface: 30" x 8" (288 sq. in.)
- Main burners: 75,000 BTU's
- Backburner: 11,000 BTU's
- Side Burner: 15,000 BTU's



ECHELON MIAMOND SERIES



Single Side Burner Flush mounted on left side shelf with 15,000 BTU's burner and stainless steel grate.

Echelon E660s, 30" Portable Grill

EGGOS-8EAN*-62-W (optional Magic View Window shown)

- Primary cooking surface: 30" x 22" (660 sq. in.)
- Warming rack surface: 30" x 8" (288 sq. in.)
- Main burners: **75,000 BTU's**
- Backburner: 11,000 BTU's
- Side Burner: 15,000 BTU's



Echelon Black Diamond Series


FIREMAGIC

Black Diamond

The Black Diamond Edition Grill combines all the same features as the top of the line Echelon Diamond wrapped in a porcelain-coated finish with stainless steel accents. A unique and stylish design, the Black Diamond Edition grill fuses performance, beauty and innovation to deliver the very best in outdoor cooking.

Echelon Black Diamond Series | H790i Built-In Grill





Optional Infrared Burner on the left side

Black Diamond H790i, 36" Built-In Grill

H790i-8E1N*-W (includes Magic View Window)

KEY FEATURES

- Heavy duty Diamond Sear cooking grids
- Cast stainless steel "E" burners
- Heavy gauge stainless steel dual position, adjustable warming rack
- Heavy gauge all stainless steel Zone Flavor Grids
- Push-to-light Hot Surface Electric Ignition system w/ flash tubes
- Angled halogen 12 Volt internal oven lamps
- · Porcelain coated finish w/ satin stainless steel trim accents & satin, back-lit knobs
- Digital chrome meat & grill thermometer in control panel
- Seamless double wall 90° hood with feather-lite easy lift lid
- Recessed, premium high efficiency rotisserie Backburner
- Charcoal/Smoker Basket included

*All models available in natural gas or propane (for propane, change ${\bf N}$ to ${\bf P}$ in the model number).

KEY FEATURES (continued)

- Optional Infrared Sear Burner
- Includes Magic View Window in lid
- Custom personalized name plate

SPECIFICATIONS

- Primary cooking surface: 36" x 22" (792 sq. in.)
- Warming rack surface: 36" x 8" (288 sq. in.)
- Main burners: 90,000 BTU's
- Backburner: 13,000 BTU's
- Cut-out dimensions: 37"w x 23½"d x 11½"h





Black Porcelain Coated Finish with Satin Stainless Steel Accents



Magic View Window included



Satin Stainless Steel, Back-Lit Knobs

17

Echelon Black Diamond Series | Matching Accessories



Black Diamond Power Burner

19-H5B1N*-O (with stainless steel grids)

- Burner: 60,000 BTU's
- Cut-out Dimensions: 19"w x 18¾"d x 11½"h
- Power Burner includes black protective lid.
- Available with porcelain cast iron or stainless steel grids.



Black Diamond Double Side Burner

32815H* (with stainless steel grids)

- Burners: 30,000 BTU's (15,000 x 2)
- Cut-out Dimensions: 11½"w x 22¾"d x 11½"h
- Double Side Burner includes black protective lid.



Black Diamond Refrigerator 3598H-DR (-DL)

- Cut-out Dimensions: 20"w x 21¼"d x 34‰"h
- Features Black Diamond Edition accents.
- 4.0 cubic feet of space
- Interior light and security lock & key.
- When used outdoors, it must be installed in an enclosure.



Black Diamond Trash Cabinet 53820HTSC

- Cut-out Dimensions: 21"h x 14½"w x 19¼"d
- \cdot Includes two 3.25 gallon trash bins (1 black, 1 blue).
- Features Soft-Close mechanism.



Black Diamond Double Drawer 53802HSC

• Cut-out: 16"h x 14½"w x 20½"d

- Black Diamond Edition double drawer.
- Features Soft-Close mechanism.



Black Diamond Door w/ Tank Tray & Louvers 53820HSC-TL (-TR)

• Cut-out: 21"h x 14½"w x 20½"d

• Features Soft-Close mechanism.

Echelon Black Diamond Series | Matching Accessories



Single Access Door 53920HSC-L (-R)

- Cut-out: 21"h x 14½"w
- Black Diamond Edition single access door.
- Features Soft-Close mechanism.



Double Access Doors 53938HSC

- Cut-out: 16"h x 39"w

- Black Diamond Edition reduced height double doors.
- Features Soft-Close mechanism.

Black Diamond GFRC Island IH790-SMR-108BA w/ Refrigerator

IH790-SMD-108BA w/ Double Drawer

- Overall Dimensions: 107½"w x 34¾"d x 36"h
- Black Diamond Edition GFRC Island with Smoke Base, Polished Black Lava Top & black trim.
- Black Diamond grill components sold separately.



Model #: IH790-SMD-108BA

S E R I E S

FIREMAGIC


Aurora Series

FIREMAGIC

Superior design and engineering power the Aurora's unparalleled performance. With many of the same features as its sister Echelon Diamond Series, the Aurora grill delivers cooking versatility, durability, and longevity in a beautifully crafted machine.



Analog Thermometer




Seamless, 90° hood w/ Spring Assist



Diamond Sear Cooking Grids




Heavy Duty Flavor Grids (Zone Flavor Grids on A790 & A660 units)



IIIII

Cast Stainless Steel Burners



AURORA FEATURE HIGHLIGHTS

FIREMAGIĆ

Hot Surface Ignition



Interior Halogen Lights (Angled Lights on A790 & A660 units)



Dual Position Warming Rack



Optional Backburner & Rotisserie Kit



Contoured Face w/ Back-Lit Knobs


Aurora Series | Feature Highlights



Diamond Sear Cooking Grills*

All 304 stainless steel cooking grids provide more optimal cooking surface for even heat and great searing.

*U.S. Patent No.: D857,453 & D862,984



Cast Stainless Steel Burners

1/4" thick cast stainless steel "E" burners for consistent, even heat and a lifetime of durability.



Flavor Grids [†]

16-gauge stainless steel flavor grids are engineered for durability, even heat distribution, and reduced flare-ups.

[†] Zone Flavor Grids on A790 & A660 units



Analog Thermometer With Angled Bezel

Analog thermometer with an angled bezel for ease of reading the temperature (up to 1000°).



Halogen Interior Lights**

12 Volt interior halogen lights make evening grilling a breeze.

** Angled lights on A790 & A660 units



Hot Surface Ignition

Hot surface electronic ignition provides reliable lighting for every meal. Requires 120 Volt AC power.

(22)

Aurora Series | Feature Highlights




Back-Lit Comfort Touch Knobs

Back-lit knobs (at 41°) with comfort touch grips and flame icons for convenience.



Optional Magic View Window

Optional Magic View Window available on Aurora A790 and A660 grills. Thermometer with handsome angled bezel in hood.



90 Degree Hood

Allows easy access to grilling and more efficient exhaust.




Optional Backburner & Rotisserie Kit

Optional premium backburner and a complete rotisserie kit with heavy duty motor and a polished stainless steel cover.



Adjustable, Dual Position Warming Rack

Dual position stainless steel warming rack for easier use and storage.



Optional Infrared Burner

Optional infrared sear burner in the left hand position locks in juices for tender meat and full flavor. Available on all Aurora grills.

Aurora Series | A790i Built-In Grill



Aurora A790i, 36" Built-In Grill

A790i-8EAN*-W (optional Magic View Window, Backburner and Rotisserie Kit shown)

KEY FEATURES

- Heavy duty **Diamond Sear** cooking grids
- Cast stainless steel "E" burners
- Heavy gauge stainless steel dual position, adjustable warming rack
- Heavy gauge all stainless steel Zone Flavor Grids
- Push-to-light Hot Surface Electric Ignition system with flash tubes
- Halogen 12 Volt internal oven lamps
- Gourmet control panel with brushed trim and polished, back-lit knobs
- Angled, analog thermometer in lid measuring up to 1000° F
- Seamless double wall 90° hood with feather-lite easy lift lid
- Optional premium backburner and rotisserie kit

KEY FEATURES (continued)

- Optional infrared sear burner
- Optional Magic View Window in lid for A79 & A66

Optional Magic View Window

Optional Infrared Burner on the left side

SPECIFICATIONS

- Primary cooking surface: 36" x 22" (792 sq. in.)
- Warming rack surface: 36" x 8" (288 sq. in.)
- Main burners: 90,000 BTU's
- Backburner (if equipped): 13,000 BTU's
- Cut-out dimensions: 37"w x 23½"d x 11½"h



A790i-8EAN w/ Backburner & Rotisserie Kit



A790i-8EAN-W w/ Magic View Window, Backburner & Rotisserie Kit



A790i-7EAN



A790i-7EAN-W w/ Magic View Window

*All models available in natural gas or propane (for propane, change ${\bf N}$ to ${\bf P}$ in the model number).

(24)

Aurora Series | A660 Built-In and Portable Grills

Aurora A660i, 30" Built-In Grill

AGGOi-BEAN* (optional Backburner and Rotisserie Kit shown)

- Primary cooking surface: 30" x 22" (660 sq. in.)
- Warming rack surface: 30" x 8" (240 sq. in.)
- Main burners: 75,000 BTU's
- Backburner (if equipped): 11,000 BTU's
- Cut-out dimensions: 31¼″w x 23½″d x 11½″h





*All models available in natural gas or propane (for propane, change N to P in the model number).


AURORA S E R I E S



Optional Magic View Window with integrated Analog Thermometer



Optional Backburner and Heavy Duty Rotisserie Kit



Optional Infrared Burner



25

Flush Mounted Side Burner

Aurora Series | A540 Built-In and Portable Grills

Aurora A540i, 30" Built-In Grill

A540i-8EAN* (optional Backburner and Rotisserie Kit shown)


- Primary cooking surface: 30" x 18" (540 sq. in.)
- Warming rack surface: 30" x 8" (240 sq. in.)
- Main burners: 63,000 BTU's
- Backburner (if equipped): 11,000 BTU's
- Cut-out dimensions: 32"w x 19½"d x 11½"h







Optional Backburner and Heavy Duty Rotisserie Kit



Optional Infrared Burner



A540s-8EAN*-62 (optional Backburner and Rotisserie Kit shown)

- Primary cooking surface: 30" x 18" (540 sq. in.)
- Warming rack surface: 30" x 8" (240 sq. in.)
- Main burners: 63,000 BTU's
- Backburner (if equipped): 11,000 BTU's
- Side Burner: 15,000 BTU's





Flush Mounted Side Burner

Aurora Series | A430 Built-In and Portable Grills

Aurora A430i, 24" Built-In Grill

A430i-8EAN* (optional Backburner and Rotisserie Kit shown)

- Primary cooking surface: 24" x 18" (432 sq. in.)
- Warming rack surface: 24" x 8" (192 sq. in.)
- Main burners: 50,000 BTU's
- Backburner (if equipped): 11,000 BTU's
- Cut-out dimensions: 25½"w x 19½"d x 11½"h



Aurora A430s, 24" Portable Grill

A430s-8EAN*-62 (optional Backburner and Rotisserie Kit shown)


- Primary cooking surface: 24" x 18" (432 sq. in.)
- Warming rack surface: 24" x 8" (192 sq. in.)
- Main burners: 50,000 BTU's
- Backburner (if equipped): 11,000 BTU's
- Side Burner: 15,000 BTU's





AURORA

Optional Backburner and Heavy Duty Rotisserie Kit



Optional Infrared Burner



Flush Mounted Side Burner

Aurora Series | A830i Built-In Grill



Aurora A830i Gas/Charcoal Combo Built-In

A830i-8EAN*-CB (optional Backburner and Rotisserie Kit shown)

KEY FEATURES

• Halogen Lights and Backburner for the A830i model are located on the gas side of the grill only.

SPECIFICATIONS

- Primary Cooking Surface:
 Gas Side Charcoal Side Charcoal Side 24" x 18" = (828 sq. in.)
- Warming Rack Surface: $\begin{array}{cc} \text{Gas Side} & 24'' \times 8'' \\ \text{Charcoal Side} & 22'' \times 8'' \end{array} = (368 \text{ sq. in.})$
- Main Burners: 50,000 BTU's
- Backburner (if equipped): 11,000 BTU's
- Charcoal Igniter: 26,000 BTU's
- Cut-out Dimensions: 50¼"w x 19½"d x 11½"h

AURORA S E R I E S



Optional Backburner and Heavy Duty Rotisserie Kit on the Gas Side



Charcoal/Wood Feed Door with Adjustable Pan



Charcoal Igniter (26,000 BTU's)



Ash Catch

Aurora Series | A830s Portable Grill



Aurora A830s Gas/Charcoal Combo Portable

A830s-8EAN*-61-CB (optional Backburner and Rotisserie Kit shown)

KEY FEATURES

• Halogen Lights and Backburner for the A830s model are located on the gas side of the grill only.

SPECIFICATIONS

- Primary Cooking Surface: Gas Side Charcoal Side 24" x 18" = (828 sq. in.)
 O Side Charcoal Side 22" x 18" = (828 sq. in.)
- Warming Rack Surface: Gas Side 24" x 8" = (368 sq. in.)
- Main Burners: 50,000 BTU's
- Backburner (if equipped): 11,000 BTU's
- Charcoal Igniter: 26,000 BTU's







Optional Backburner and Heavy Duty Rotisserie Kit on the Gas Side



Charcoal/Wood Feed Door with Adjustable Pan



Charcoal Igniter (26,000 BTU's)



29

Ash Catch

Our most affordable line, Fire Magic[®] Choice grills feature superior design and materials housed in an Aurora style grill with a simple satin stainless steel façade.





Angled Analog Thermometer



Diamond Sear Cooking Grids



Turn-to-Light Ignition System



14 Gauge, U-Shaped S.S. Burners

Choice C650i, 36" Built-In Grill C650i-RT1N*

KEY FEATURES

- Heavy duty **Diamond Sear** cooking grids
- 14 Gauge, stainless steel U-shaped burners
- Heavy gauge stainless steel dual position, adjustable warming rack
- Heavy gauge all stainless steel $\ensuremath{\textit{Flavor Grids}}$
- Turn-to-Light Ignition System (no power or batteries required)
- Angled, analog thermometer in lid measuring up to 1000° $\rm F$
- Seamless, double wall 90° Hood

SPECIFICATIONS

- Primary cooking surface: 36" x 18" (648 sq. in.)
- Warming rack surface: 36" x 8" (288 sq. in.)
- Main burners: 69,000 BTU's
- Cut-out dimensions: **37¾"w x 19½"d x 11½"h**



0

Choice Series | Built-In and Post Mount Grills



Choice C540i, 30" Built-In Grill C540i-RT1N*

- Primary cooking surface: 30" x 18" (540 sq. in.)
- Warming rack surface: 30" x 8" (240 sq. in.)
- Main burners: 60,000 BTU's
- Cut-out dimensions: 32"w x 19½"d x 11½"h



Choice C430s, 24" Patio Post Mount Grill C430s-RT1N*-P6

- Primary cooking surface: 24" x 18" (432 sq. in.)
- Warming rack surface: 24" x 8" (192 sq. in.)
- Main burners: 46,000 BTU's



Choice C430i, 24" Built-In Grill C430i-RT1N*

- Primary cooking surface: 24" x 18" (432 sq. in.)
- Warming rack surface: 24" x 8" (192 sq. in.)
- Main burners: 46,000 BTU's
- Cut-out dimensions: 25½"w x 19½"d x 11½"h



Choice C430s, 24" In-Ground Post Mount Grill C430s-RT1N*-G6

- Primary cooking surface: 24" x 18" (432 sq. in.)
- Warming rack surface: 24" x 8" (192 sq. in.)
- Main burners: 46,000 BTU's

CHOICE S E R I E S



Seamless, 90° Hood



Adjustable, Dual Position Warming Rack



Heavy Gauge Flavor Grids



1-Hour Automatic Timer on Post Units

(31



Regal I Drop-In Grill 34-S2S1N*-A (with Backburner & Rotisserie shown)

- Primary cooking surface: **30" x 18" (540 sq. in.)**
- Warming rack surface: 30" x 8" (240 sq. in.)
- Main burners: 66,000 BTU's
- Backburner (if equipped): 22,000 BTU's
- Cut-out dimensions: 41½"w x 20½"d x 18"h
- Features patented Diamond Sear cooking grids.
- Available without rotisserie and backburner; Model #: 34-S1S1N*-A



LEGACY Collection

The uniquely-designed, exclusive Drop-In grill brings a simple, streamlined style to your outdoor kitchen

Legacy Collection | Deluxe Grills

Deluxe Gourmet Drop-In Grill 3C-S1S1N*-A

- Primary cooking surface: 23" x 16" (368 sq. in.)
- Warming rack surface: 23" x 8" (184 sq. in.)
- Main burners: 42,000 BTU's
- Cut-out dimensions: 29½"w x 16½"d x 14"h



Deluxe Classic Drop-In Grill 31-S1S1N*-A

- Primary cooking surface: 23" x 16" (368 sq. in.)
- Warming rack surface: 23" x 8" (184 sq. in.)
- Main burners: 42,000 BTU's
- Cut-out dimensions: 24½"w x 19¼"d x 12"h



Deluxe Built-In Grill 11-s1s1N*-A

- Primary cooking surface: 23" x 16" (368 sq. in.)
- Main burners: 42,000 BTU's
- Cut-out dimensions: 24¾″w x 17¾″d x 12″h



LEGACY Collection



Drop-In Grills

The Fire Magic' Legacy Drop-In grills are an exclusively designed, space conscious unit for a unique look. Only Fire Magic' offers the Drop-In grill to enhance your outdoor kitchen.



Cast Stainless Steel Burners Cast stainless steel burners offer a classic durability that Fire Magic' is known for.



30" S.S. Charcoal Built-In Grill (14-scoic-A shown)

- Primary cooking surface: 30" x 18" (540 sq. in.)
- Warming Rack surface: 30" x 12" (360 sq. in.)
- Cut-out dimensions: 32¼″w x 19¾″d x 12″h

24" S.S. Charcoal Built-In Grill (12-scoic-A)

- Primary cooking surface: 24" x 18" (432 sq. in.)
- Warming Rack surface: 24" x 12" (288 sq. in.)
- Cut-out dimensions: 26¼″w x 19¾″d x 12″h



CHARCOAL Grills

High performance charcoal grills are available in a variety of models including Built-In, Post Mount, and Drop-In. Fire Magic[®] delivers quality and style to the charcoal grill enthusiast.



Adjustable Hood Vents Stainless Steel Charcoal Grills feature a smoker hood with adjustable hood vents to regulate airflow.



Integrated Warming Rack Movable warming rack that adds a second level for optimum smoking performance. Stays horizontal (when opened or closed) for dual level smoking.



Front Door for Effortless Loading

Charcoal Grills

24" S.S. Charcoal Patio Post Mount Grill (22-SCOIC-P6 shown)

- Primary cooking surface: 24" x 18" (432 sq. in.)
- Warming Rack surface: 24" x 12" (288 sq. in.)
- All 304 stainless steel post and stand.
- Stainless steel pedestal to bolt onto surface.

24" S.S. Charcoal In-Ground Post Mount Grill (22-SCOIC-G6)

- Primary cooking surface: 24" x 18" (432 sq. in.)
- Warming Rack surface: 24" x 12" (288 sq. in.)
- All 304 stainless steel post.

31" Firemaster Drop-In Grill (3324* shown)

- Cooking surface: 30" x 18" (540 sq. in.)
- Cut-out dimensions: 31¼″w x 21¼″d x 12″h

24" Firemaster Drop-In Grill (3329*)

- Cooking surface: 23" x 16" (368 sq. in.)
- Cut-out dimensions: 24¼″w x 19¼″d x 12″h
- Designed to drop into the top of your island.
- Cooking grids must be ordered separately.



32" Lift-A-Fire Built-In Grill (3334* shown)

- Cooking surface: 30" x 18" (540 sq. in.)
- Cut-out dimensions: 32¼″w x 19¾″d x 12″h

24" Lift-A-Fire Built-In Grill (3339*)

- Cooking surface: 23" x 16" (368 sq. in.)
- Cut-out dimensions: 24¾″w x 17¾″d x 12″h

- Cooking grids must be ordered separately.

*Cooking grids and ovens (if desired) for Firemaster & Lift-A-Fire Slide-In must be ordered separately.









Adjustable Charcoal Pan(s) All charcoal grills feature a crank handle that allows you to adjust the height of the charcoal pan.



Electric Grills

ELECTRIC GRILLS

The Fire Magic[®] Electric Grill provides quick, clean, and easy grilling. Great for patios with limited space, or where gas fuel is unavailable.

Optional rotisserie kit upgrade
Heats up to 800° F (1680 watt grill)

Stainless steel cooking grids

Easy to clean drip tray

Removable warming rack

 Digital thermometer with thermostatic control and meat probe for precision grilling

FEATURE HIGHLIGHTS

- All 304 stainless steel construction
- 252 sq. inches of grilling space
- 120 Volt. Just plug in and use
- 20 AMP minimum required
- Over 100 inches of heating element
- Double walled oven lid
- Substantial (largest, thickest) heating element for faster, hotter cooking

Electric Table Top Grill E251t-1ZIE (shown)

- Cooking Surface: 15½" x 16¼" (252 sq. in.)
- Warming Rack Surface: 16" x 4" (64 sq. in.)
- Power Required: 120 Volt

Electric Built-In Grill

Cut-out Dimensions: 17¾"w x 17½"d x 7‰"h
For use with field constructed grill islands

Electric Patio Post Mount Grill E251s-1Z1E-P6

- Cooking Surface: 15½" x 16¼" (252 sq. in.)
- Warming Rack Surface: 16" x 4" (64 sq. in.)
- Power Required: 120 Volt
- Folding side shelves for easy storage.
- All 304 stainless steel post and stand.



Electric Grill Island Bundle with Triple Drawer * ID251-D-44SM

- Dimensions: 44"w x 24"d x 36"h
- Components included in the bundle:
- GFRC Island in Smoke finish
- E251i-1Z1E-DC Electric Built-In Grill
- 53803SC Triple Drawer
- L.E.D. lights at the bottom of the island



- Dimensions: 44"w x 24"d x 36"h
- Components included in the bundle:
- GFRC Island in Smoke finish
- E251i-1Z1E-DC Electric Built-In Grill
- 3598-DR Refrigerator
- 53802SC Double Drawer
- L.E.D. lights at the bottom of the island





* The Electric Island Bundles are sold only as a complete package with the products listed. The Bundles require two dedicated GFCI circuits and outlets, one 20 amp circuit for the electric grill and one 15 amp circuit for refrigerator and led lighting. Or one 30 amp dedicated GFCI circuit can handle the power requirements for the entire island.

FRIMACE

Echelon Gourmet Griddle

GOURMET GRIDDLE

Fire Magic's new **Gourmet Griddle** is perfect for outdoor cooking of everything from fried rice and fajitas to bacon and eggs. Take outdoor cooking to a new level with the Echelon E660i(s) Gourmet Griddle.

FEATURE HIGHLIGHTS

- All 304 stainless steel construction
- Expansive 30" x 18" cooking area
- 3/8" thick stainless steel griddle surface for years of warp-free performance
- Dual heavy duty stainless steel burners combining to provide up to 45,000 BTU's
- Hot surface ignition and two back-lit control knobs to provide two-zone cooking
- Two-piece drip collector trough over two ports that funnel the excess grease to the drip pan below
- Built-in model has same cut-out dimensions as E660i grill
- Stainless steel cover protects griddle when not in use
- Handles on stainless steel cover for ease of removal and replacement



Echelon Gourmet Built-In Griddle E660i-0T4N*

- Cooking Surface: 30" x 18" (540 sq. in.)
- Main Burners: 45,000 BTU's
- Cut-out Dimensions: 31¼"w x 23½"d x 11½"h



Echelon Gourmet Portable Griddle E660s-0T4N*-61

- Cooking Surface: 30" x 18" (540 sq. in.)
- Main Burners: 45,000 BTU's





3/8" Thick Griddle Surface 3/8" thick stainless steel griddle surface for years of warp-free performance.



U-Shaped S.S. Burners 14-gauge stainless steel burners for durability and even heat.



Drip Collector Trough Two-piece drip collector trough over two ports that funnel the excess grease to the drip pan below.

*All models available in Natural Gas or Propane (for Propane, change N to P in the model number).



SIDE COOKERS

Power Burners, Side Burners, and Searing Stations

Fire Magic^{*} Power Burners, Side Burners, and Searing Stations are designed as companion cookers to Fire Magic grills. All side cookers feature a matching face for either Echelon Diamond or Aurora models, as well as back-lit control knobs, hot-surface ignition, and a power switch. All Echelon accessories plug in to the Echelon Diamond Grill transformer for power and Aurora accessories plug into the Aurora transformer.

Power Burners Feature Highlights

- Outstanding side cooker provides versatility in cooking.
- Up to 60,000 BTU's of cooking power, knob on left for inner burner has a range of 3,000-15,000 BTU's. Larger knob on right for outer burner has a maximum of 45,000 BTU's.
- Back-lit control knobs for added aesthetics and visibility.
- The 10" diameter, Heat Concentrating Flame Collimator focuses heat in the center 25% of unit (for wok cooking, turkey frying or any other dish needing up to 190 BTU/sq. in. of heat).
- Power switch for easy operation.
- Power Burner Plugs in to the Echelon Diamond or Aurora Grill transformer for power.



Echelon Power Burner 19-5B1N*-0 (w/ Stainless Steel Grid) 19-5B2N*-0 (w/ Porcelain Cast Iron Grid, shown)

- Burners: 60,000 BTU's
- Cut-out: 19"w x 18¾"d x 11½"h
- The Echelon Power Burner is the largest, most powerful side cooker available and provides the high heat that's perfect for wok cooking or frying a turkey! Offering a range of 3,000 to 60,000 BTU's.



Aurora Power Burner 19-7B1N*-0 (w/ Stainless Grid, shown) 19-7B2N*-0 (w/ Porcelain Cast Iron Grid)

- Burners: 60,000 BTU's
- Cut-out: 19"w x 18¾"d x 11½"h
- The Aurora Power Burner is the largest, most powerful side cooker available. It provides a range of BTU's from 3,000 to 60,000.
 Available with porcelain cast iron or stainless steel grids.

POWER BURNERS



10" Flame Collimator The 10" dia. Heat Concentrating Flame Collimator focuses heat in the center 25% of unit (for wok cooking, turkey frying or any other dish needing up to 190 BTU/sq. in. of heat).



Double Cast Brass Burner Up to 60,000 BTU's of cooking power: Inner burner has a range of 3,000-15,000 BTU's, larger outer burner has a maximum of 45,000 BTU's.



S.S. Griddle Adapter (#3683) New Griddle Adapter allows you to use <u>both sizes</u> of Stainless Steel Griddles on your Fire Magic[®] Power Burner. (sold separately)

39

Side Cookers | Side Burners

Echelon Double Side Burner 32815

- Burners: 30,000 BTU's (15,000 x 2) - Cut-out: 11½"w x 22¾"d x 11½"h

• Enjoy precise flame control on each burner to prepare side dishes and sauces for your meal (Two [2] 15,000 BTU's burners).



Aurora Double Side Burner 32817

- Burners: 30,000 BTU's (15,000 x 2)

• Cut-out: 11½"w x 22¾"d x 11½"h

• The Double side burner offers precise flame control on each burner to prepare side dishes and sauces for your meal (Two [2] 15,000 BTU's burners).



Echelon Single Side Burner 32795-1

- Burner: 15,000 BTU's
- Cut-out: 11½"w x 14"d x 11½"h
- The Echelon Single Side Burner features a 15,000 BTU's burner,
- precise flame control valve, and stainless steel cover.

Aurora Single Side Burner 32797-1

- Burner: 15,000 BTU's
- Cut-out: 11½"w x 14"d x 11½"h
- Features of this single side burner include a 15,000 BTU's burner, and precise flame control valve.





Choice Single Side Burner 3279R-1

- Burner: 15,000 BTU's
- Cut-out: 11½"w x 14"d x 11½"h
- Features of this single side burner include a 15,000 BTU's burner, and precise flame control valve.



Drop-In Side Burner

- Burner: 15,000 BTU's
- Cut-out: 8¾″w x 14¼″d
- Drops into the top of island. Features include 15,000 BTU's sealed burner, precise flame control valve, and stainless steel cover.



Choice Double Side Burner 3281R

- Burners: 30,000 BTU's (15,000 x 2)
- Cut-out: 11½″w x 22¾″d x 11½″h
- The Double side burner offers precise flame control on each burner to prepare side dishes and sauces for your meal (Two [2] 15,000 BTU's burners).



All Fire Magic[®] Side Burners include removable stainless steel lid and are available in models available in natural gas or propane.

Side Cookers | Searing Stations

Echelon Double Searing Station 32885-1

- Burners: 32,000 BTU's
- Cut-out: 19"w x 18¾"d x 11½"h
- With the Echelon Double Searing Station, prepare restaurantquality steaks. When steaks are flash-cooked up to 1200° using infrared technology plus Diamond Sear cooking grids, juices are locked in and meats are tender and full of flavor.



Echelon Searing Station 32875-1

- Burner: 20,000 BTU's
- Cut-out: 14"w x 22¾"d x 11½"h

 Sear favorites such as ahi tuna and marbled fillet mignon to perfection with 24,000 BTU's and up to 1000° of infrared heat. Perfect for an amazing seared steak. Includes the new Diamond Sear cooking grids.



Aurora Double Searing Station 32887-1

- Burners: 32,000 BTU's
- Cut-out: 19"w x 18¾"d x 11½"h

 With the Aurora Double Searing Station steaks are flashcooked at 1200°, juices are locked in and meats are tender and full of flavor. With 32,000 BTU's of infrared heat and Diamond Sear cooking grids, the double searing station is a welcome companion to your Fire Magic^{*} grill.

Aurora Searing Station 32877-1

- Burner: 20,000 BTU's
- Cut-out: 14"w x 22¾"d x 11½"h
- This single searing station flash cooks up to 24,000 BTU's and up to 1000° of infrared heat locking in juices for tender meat and full flavor upon Diamond Sear cooking grids. Perfect for an amazing seared steak.



Classic Double Searing Station

3288K-1 (w/ Battery Ignition)

- Burners: 32,000 BTU's
- Cut-out: 19"w x 18¾"d x 11½"h
- With the Double Searing Station steaks are flash-cooked at 1200°, juices are locked in and meats are tender and full of flavor. With 32,000 BTU's of infrared heat and Diamond Sear cooking grids, the double searing station is a welcome companion to your Fire Magic[°] grill.



Classic Searing Station

3287K-1 (w/ Battery Ignition)

- Burner: 20,000 BTU's
- Cut-out: 14"w x 22¾"d x 11½"h

 This single searing station flash cooks up to 24,000 BTU's and up to 1000° of infrared heat locking in juices for tender meat and full flavor upon Diamond Sear cooking grids. Perfect for an amazing seared steak.





REFRIGERATION PRODUCTS and DEEDECLIMENT

REFRESHMENT CENTERS



Refrigeration Products | Outdoor Rated Refrigerator & Kegerator

Outdoor Rated Refrigerator

3589-DR (Model w/ right door hinge, shown) **3589-DL** (Model w/ left door hinge)

- Cut-out Dimensions: 35"h x 24½"w x 25"d
- 5.1 cubic feet of storage
- Internal digital thermometer
- Adjustable shelves
- LED internal light
- Lock and key
- Fire Magic[°] style handle
- Extra storage space available in the door
- UL listed for outdoor use





REFRIGERATION PRODUCTS



Lock and Key Lock and key to ensure beverages will stay cold and secure.



Digital Thermometer Internal digital thermometer to maintain proper temperature for your beverages.



Kegerator accommodates a full, half, quarter or one-sixth sized kegs.

43

Outdoor Rated Kegerator

3594-DR (Model w/right door hinge) **3594-DL** (Model w/left door hinge, shown)

- Cut-out Dimensions: 35"h x 24½"w x 25"d
- Double tap kegerator
- · Internal digital thermometer
- Closed door assist with lock and key system ensures your beverages will stay cold and secure
- Can accommodate a full, half, quarter or one-sixth sized kegs
- Metal shelves included to convert to a full refrigerator when not storing a keg
- UL listed for outdoor use





AUTOMATIC OUTDOOR ICE MAKER



Stores up to 27 lbs of ice



Produces clear, bell-shaped ice cubes

44

Refrigeration Products | Refrigerators & Ice Maker



Refrigerator 3598

- Cut-out Dimensions: 20"w x 21¾"d x 34%"h
- · Interior light and security lock and key.
- Reversible door hinge.
- When used outdoors, it must be installed in an enclosure.

Automatic Outdoor Ice Maker 5597

- Minimum Cut-out Dimensions: 15¼"w x 25¼"d x 34"h
- Outdoor rated ice maker produces 63 lbs of ice in a 24 hour period.
- Capable of storing up to 27 lbs of individual clear, bell-shaped ice cubes.
- UL listed for outdoor use.
- Continuously produces ice on demand as ice used.
- Suitable for outdoor or indoor applications.

** Actual quantity of ice produced can vary with conditions.

• Reversible door features horizontal handle that doubles as a Towel Bar.

DESCRIPTION	SPECIFICATIONS
Unit Dimensions (door closed)	15" w x 25¼" d x 34"- 35" h*
Rated Power	120V / 9A Max / 60Hz
Power	Max 500W
Net Weight	110 lbs
Gross Weight	140 lbs
Ice Production	63 lbs per 24 hours**
lce Storage	up to 27 lbs
• Height may be adjusted from 34" to 35". De	<u>pth</u> includes door and handle.



Premium Refrigerator 3598-DR (Model w/right door hinge, shown) 3598-DL (Model w/left door hinge)

- Cut-out Dimensions: 20"w x 21¾"d x 34‰"h
- 4.0 cubic feet of storage space.
- Custom-designed door is fabricated with a heavy-duty handle and square edges to match doors, drawers, and other accessories.
- Handy lock keeps contents safe.
- When used outdoors, it must be installed in an enclosure.





Horizontal handle that doubles as a towel bar (towel included)



Ice Scoop Included

Beverage and Refreshment Centers



Refreshment Center 3596A

- Cut-out dimensions: 25"w x 25"d x 12"h
- Insulated walls, bottom drain, in-front shelving, attached bottle opener, included drain kit, Echelon styled face and hinged removable lid.



Drop-In Refreshment Center 33596

- Cut-out dimensions: 25"w x 23%"d x 12¾"h
- Use like an ice cooler in your grill island to keep soda, beer or other beverages cold and frosty. Includes handy drain kit and hinged removable insulated lid.



Beverage Butler 3835

- Cut-out dimensions: 32½"w x 20"d x 12"h *
- Stainless Steel Construction including SS Sink and Mixer Faucet, Insulated Ice Chest with removable lid, Front Beverage Caddy with Towel Rack, Bottle Opener, removable Cutting Board, and Condiment Trays.

*An additional cutout is required for the faucet, refer to the owner's manual for complete specifications and requirements.



1**D-SO**

- Cut-out dimensions: 14"w x 22¾"d x 12"h
- \cdot Bar Caddy comes equipped with a towel bar, bottle opener, sliding storage
- drawer, two stainless steel bottle sleeves and an installation hanger.
- Available with the optional steam warming accessory.

BEVERAGE BUTLER KEY FEATURES



Stainless Steel Mixer Faucet



Removable Bamboo Cutting Board



Removable Condiment Trays



Towel Rack & Bottle Opener

ISLAND SYSTEMS GLASS FIBER REINFORCED CONCRETE

GLASS FIBER REINFURCED CUNCH ISLAND SYSTEMS

Constructed from durable Glass Fiber Reinforced Concrete (GFRC) and easily assembled on site, these Island Systems are designed specifically for Fire Magic^{*} equipment and make a stunning statement in any backyard.

Models include islands with Café Blanco island bases and contrasting polished GFRC Smoke counter tops as well as the "Reclaimed Wood" series.

DL660 L-Shape "Reclaimed Wood" Island Systems

L-Shape islands feature a "Reclaimed Wood" style French Barrel Oak (FO) or new weathered look Silver Pine (SP) base finishes with Polished Black Lava counter tops. The elevated corner section is perfect for seating and has a hole for a locally sourced umbrella. Showcasing an E660i Echelon grill, there are three choices of accessories for the return side (Kegerator, Refrigerator, or Medium Pantry Drawer). All versions include an additional storage door access on the outside and a metal shelf behind the double doors to keep items off the ground.



MODEL #	RETURN SIDE ACCESSORY	BASE COLOR
IL660-FOK-116BA	Kegerator (shown)	
IL660-FOR-116BA	Refrigerator	French Barrel Oak (FO)
IL660-FOD-116BA	Medium Pantry	
IL660-SPK-116BA	Kegerator	Silver Pine
IL660-SPR-116BA	Refrigerator	(SP)
IL660-SPD-116BA	Medium Pantry	(Jr)

<u>Required Components</u> (sold separately):

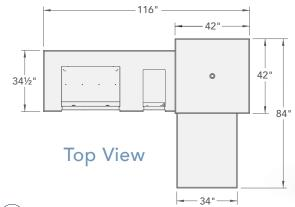
- E660i or A660i 30" Built-in grill
- 32815 or 32817 Built-in double side burner
- 53802SC Double drawer
- 53934SC Double door
- 53920SC-R (-L) Single access door
- 53820SC-TL (-TR) Single access door w/ tank tray & louvers // or 53920SC-R (-L) - Single access door // or 53820TSC - Trash Cabinet
- 5520-11T (1-hr) or 5520-13T (3-hr) S. S. Timer Box

Plus your choice of:

- 3594-DR (-DL) Outdoor Kegerator
- 3589-DR (-DL) Outdoor Refrigerator
- 54018S Medium Pantry Drawer



Additional Access Door on the outside.





CC

COC

Island Systems







77" Reclaimed Wood Island Systems Dimensions: 77" w x 34%"d x 36%"h

MODEL #	ISLAND DESCRIPTION
ID660-FOD-77BA	w/ French Barrel Oak (FO) base
ID660-SPD-77BA	w/ Silver Pine (SP) base

<u>Required Components</u> (sold separately):

- E660i or A660i 30" Built-in grill // or E660i Gourmet Griddle
- 32815 or 32817 Built-in double side burner
- 53802SC Double drawer
- 53934SC Double door
- 53820SC-TL (-TR) Single access door w/ tank tray & louvers // or 53920SC-R (-L) - Single access door // or 53820TSC - Trash Cabinet
- 5520-11T (1-hr) or 5520-13T (3-hr) Stainless Steel Timer Box



ID790 GFRC Island Systems

Dimensions: 107½"w x 34¾"d x 36"h

MODEL #	ISLAND DESCRIPTION
ID790-CBR-108SM	w/ Refrigerator
ID790-CBD-108SM	w/ Double Drawer

<u>Required Components</u> (sold separately):

- E790i or A790i 36" Built-in grill
- 32815 or 32817 Built-In double side burner
- 3598-DR (-DL) Refrigerator (for ID790-CB<u>R</u>-108SM)
- 53802SC or 33802 Double drawer (for ID790-CB<u>D</u>-108SM)
- 53938SC or 33938S Reduced height double door
- 53820SC-TL (-TR) or 33820-TSL (-TSR) Single access door w/ tank tray & louvers // or 53920SC-R (-L) or 33920-SR (-SL) - Single access door // or 53820TSC - Trash Cabinet
- 5520-11T (1-hr) or 5520-13T (3-hr) Stainless Steel Timer Box

P R E M I U M A C C E S S O R I E S



Premium Accessories

Pizza Stone Kit

3514

- 16¼" x 16¼" stainless steel frame
- 14" x 14" x 5/8" durable cordierite* baking stone
- 12" x 19" wooden pizza peel
- The Pizza Stone Kit includes everything you need to make artisan style pizzas on Echelon and Aurora Fire Magic[®] gas grills.
- Better control of heat for optimal results.
- 3-year warranty.



* Cordierite pizza stones are extremely durable and are built to outlast all others. Cordierite is a mineral known for its ability to handle extreme temperatures well. It's thermal shock resistant, you can take a cordierite stone from a low temperature to a very high temperature without the risk of breaking it. These stones can literally handle all the heat your grill can dish out and still keep cranking out pizzas year after year.

STAINLESS STEEL FAUCET & Double Sink

The new **Stainless Steel Mixer Faucet** and under-mount **Double Sink** may be used together to complement and enhance any outdoor kitchen conception...modern or traditional.





Stainless Steel Mixer Faucet 3836

- Stainless steel construction with hot and cold capabilities.



Double Sink 3837

• Stainless steel construction under-mount double sink (30" x 16") with a drain plug on each side.

Premium Accessories

Sink & Faucet 3587 & 3588

- Cut-out: 14"w x 14"d x 17"h

 Adds convenience and functionality to your outdoor kitchen. Purchase separately or together. Sink measures
 15" x 15" x 6" and requires a 17" clearance underneath.



Protective Grill Covers Various "F" Styles

 Custom fitted to Fire Magic[®] grills and accessories, these black covers are manufactured with a PVC exterior and Polyester "breathable" interior providing excellent protection to any Fire Magic[®] product.

Charcoal/Smoker Basket

3564-1 (Fits 18" deep Aurora Grills) **3564-2** (Fits All Echelon grills & 22" deep Aurora grills)

• Cooking with wood chunks or charcoal is easier than ever. Basket sits on top of the burner, gas burners ignite the chunks or coals. Includes smoker cover and bottom tray that catches ashes for easy clean-up. Includes easy to use safety cover lifter.



FIREMAGIC)

Warming Rack Extender 3682A

• Dimensions: 14"w x 7"d

• Add 100 square inches of indirect grilling (or warming) space to **22" deep** Echelon and Aurora Grills with the Warming Rack Extender, simply hook on the rear edge of the existing warming rack.



Stainless Steel Griddles

3515A (Fits 18" deep Aurora Grills)
3516A (Fits All Echelon grills & 22" deep Aurora grills)
3518 (Fits All Echelon grills & 22" deep Aurora grills)

• This unique grilling accessory heats up fast and allows you to cook all your meals in your outdoor kitchen.



3518

Power Burner/Dbl. Searing Station Griddle Adapter

3683 (Used with **3515A** & **3516A** Stainless Steel Griddles)

 Griddle Adapter allows use of both sizes of Fire Magic[®] Stainless Steel Griddles on your Fire Magic[®] Power Burner or Double Searing Station.



Cast Iron Griddles

3512A (Fits 18" deep Aurora Grills) **3513A** (Fits All Echelon grills, 22" deep Auroras & Dbl. Side Burners)

• Griddle available for the Fire Magic^{*} double side burner as well as the Echelon and Aurora grills. Perfect for breakfast, grilled vegetables, or fajitas.



Grilling Tray

3567

Dimensions: 13½"w x 14¾"d

• Expand your cooking horizons with the Fire Magic

Grilling Tray. The durable black porcelain finish, angled sides and easy access low profile front makes cooking smaller food on your Fire Magic^{*} grill a snap!





Premium Accessories

Cut & Clean Combo 53816

• Cut-out: 9½"w x 4½"d x 15"h

 Allows you to slice and dice on a Fire Magic^{*} bamboo cutting board, then sweep debris right into the Fire Magic^{*} trash container or basic trash can via a deep stainless steel trash chute. Chute measures 14³/₄".
 Stainless steel lid included.

> Adjustable chute



Trash Container 53825-T

• Cut-out: 12¾"w x 20"d x 24"h

 Constructed of stainless steel with a hands-free foot lever, the door easily slides open to reveal a 10.5 gallon trash can. Fully enclosed.

• Great for use under the **Cut & Clean Combo**.

Blender w/ Stainless Steel Hood 3284A

• Cut-out: 8¾″w x 14¼″d

• Fire Magic's^{*} Blender is the perfect companion for any outdoor kitchen, bar caddy, or beverage center. The attractive and sturdy stainless steel cover protects the 675-watt motor from the elements.



FIREMAGIC

Four-Piece Tool Set

 Packed in a handsome zippered nylon logo case, our 4-piece tool set includes stainless steel tongs, meat fork, silicone-tipped basting brush, and slotted flat spatula with serrated edges and built-in bottle opener.



Wooden Scraper 3502-W

• Dimensions: 17½" w x 4½" d

 Featuring premium Red Oak hardwood construction for long lasting use, the Fire Magic wooden scraper offers a safe, effective means to remove buildup and residue and keep your Diamond Sear cooking grids ready for grilling.



Paper Towel Holder 53812

- Cut-out: 12"w x 8"d x 9¼"h
- Accepts and protects regular or jumbo rolls.



Wok 3572

- Hard-anodized stick-resistant lined interior surface measures 14" in diameter.





Premium Accessories

Gas Timer Box

5520-11T (1-hour timer) 5520-13T (3-hour timer)

- Cut-out: 6½"w x 6½"h
- Overall dim. w/ flange: 7¾"w x 2½"d x 7¾"h
- Clean and attractive 304 stainless steel connection
- box with automatic timer (1-hour or 3-hour).
- Matches Premium Flush (5-series) doors and drawers.

- Gas connection box with quick disconnect and 1-hour timer. Clean and attractive 304 stainless steel box.



Closed

Gas Connection Box 5520-01T

Automatic Timers

3090 (3-hour timer) **3092B** (1-hour timer)

- Fire Magic's[®] 3-hour, and 1-hour, timers automatically shut off gas flow at pre-set times.
- Easy to install.
- Great for apartment and condominium use.

Grill Light 3574

• This halogen 10 watt bulb makes evening grilling easy. When using the light on a grill without backburner, a light bracket must be ordered. Aurora Light Bracket: 3600-43, Legacy Light Bracket: 3600-18-SP.





Turkey Fryer Kit 3570

• You'll be amazed at how tender a deep-fried turkey can be. Kit includes pot, inner basket with sturdy handle and thermometer probe. Great as a crab or corn pot.

Bamboo Cutting Board 3582-1

- Dimensions: 14"w x 12"d
- This durable and functional Bamboo Cutting Board is
- perfect for preparing meats and vegetables for grilling.





Rotisserie Basket 3618

 A versatile, stainless steel basket for skewers, burgers, ribs or fish.



3615E

 This sturdy holder is also perfect for beef, pork and lamb roasts.

Chicken Holder 3617E

• Enjoy a golden, succulent chicken the quick and easy way!





Turkey Holder

⁵¹

Premium Accessories | Insulating Liner and Vent Hood

Insulating Liner

The Insulating Liner facilitates installation of built-in Fire Magic[®] grills into wood, composite or other combustible enclosures when used with non-combustible counter tops. Sizes are available for all Echelon, Aurora and Legacy Deluxe grills as well as Power Burners & Searing Stations.

Feature Highlights:

- Hanger for easy installation
- Reduced clearance
- No additional support beneath the liner required
- 304 stainless steel construction
- Pre-assembled in box

Availabl	e Insulating Liner Models
3185-52	Used with Echelon E1060i Built-In Grills
3186-52	Used with Echelon E790i & Aurora A790i Built-In Grills
3176-52	Used with Echelon E660i & Aurora A660i Built-In Grills
23150-52	Used with Aurora A540i & Choice C540i Built-In Grills
23130-52	Used with Aurora A430i & Choice C430i Built-In Grills
3177-52	Used with Choice C650i Built-In Grill
3100-51	Deluxe Built-In Grill
3278-52	Power Burner & Double Searing Station
3287-52	Searing Station



Vent Hood

Fire Magic's Power Vent Hood is designed specifically for the outdoor grilling environment to exhaust excess smoke and heat from covered patios. The 1200 CFM dual fan design may be configured to vent either vertically or horizontally to suit the application. Powerful undermount halogen lamps illuminate the space for evening grilling.



Vent Hood Specificat	ions
Electrical requirements	120VAC / 60 Hz / 15 AMP min. / GFCl outlet
Blowers (2)	1,200 CFM (600 CFM Each)
Power Consumption	1,010 watts
Halogen Lights Rating	120V / 50 watt halogen light bulb

Feature Highlights:

- Powerful, convertible (top-vent or rear-vent) dual blowers (1200 CFM total) specifically designed and engineered to quickly extract smoke, heat, grease, and odors from the front or rear of the hood
- High quality brushed 304 stainless steel construction with seamless polished edges
- · Dual halogen under-mount lamps provide generous light for evening grilling
- Thermal safety sensor automatically activates fans when temperature reaches 140° F

Convertible Fan

- On demand control knobs offer a high and low setting for lights and fan
- Anodized aluminum filters remove easily and are dishwasher safe
- Available in 36", 42", 48", and 60" widths





DOORS & DRAWERS

All cut-out dimensions, images and diagrams are for reference purposes only. Fire Magic^{*} reserves the right to change the information contained in this catalog without notice. Please refer to your instruction manual for the most up to date information specific to your product.

FLUSH MOUNTED Doors & Drawers (5 Series)



Featuring heavy-duty handles with polished mounts, these 304 stainless steel doors and drawers are designed to close flush with the frame using a strong magnetic latch. Flush Mounted Doors and Drawers are filled with polyurethane foam for insulation and a solid feel. A continuous rain guard protects from water getting into your custom enclosure. In addition, most 5-Series doors and drawers now have a soft-close feature for



smooth transition while opening and closing. Available in a variation of door and drawer

configurations and sizes. With so many options there is a combination available to meet any outdoor kitchen storage need. Pantry sealed and gasketed Door/Drawer combos feature self-closing, magnetic seal drawers.

Doors and Drawers | Flush Mounted (5 Series)



Keep your BBQ tools and supplies secure with new Fire Magic storage doors equipped with lock and key.

Vertical Single Access Doors

Model #	Hinge	Cut-out
53920SC-R	Right	21"h x 14½"w
53920SC-L	Left	21"h x 14½"w
53924SC-R	Right	25"h x 17½"w
53924SC-L	Left	25"h x 17½"w



Model Shown: 53920KSC-L

Model Shown: 53920SC-L

Horizontal Single Access Doors Martal II Illinois

wouer #	пшуе	GUI-DUI
53914SC-R	Right	15"h x 20½"w
53914SC-L	Left	15"h x 20½"w
53917SC-R	Right	18"h x 24½"w
53917SC-L	Left	18"h x 24½"w

Cut-out

15"h x 30"w

21"h x 30"w

16"h x 39"w

Double Access Doors

Model #

53934SC

53930SC

53938SC

Model Shown: 53917SC-R



Model Shown: 53930SC

Model #	Hinge	Cut-out
53920KSC-R	Right	21"h x 14½"w
53920KSC-L	Left	21"h x 14½"w
53924KSC-R	Right	25"h x 17½"w
53924KSC-L	Left	25"h x 17½"w

HORIZ. SINGLE ACCESS DOORS			
Model #	Hinge	Cut-out	
53914KSC-R	Right	15"h x 20½"w	
53914KSC-L	Left	15"h x 20½"w	
53917KSC-R	Right	18"h x 24½"w	
53917KSC-L	Left	18"h x 24½"w	



Model Shown: 53930KSC

Dbl. Access Doors		
Model # Cut-out		
53934KSC 15"h x 30"	W	
53930KSC 21"h x 30"	w	
53938KSC 16"h x 39"	W	



Large Pantry Door/Drawer Combo 54020S - Cut-out: 33½"h x 20"w x 26"d



Medium Pantry Door/Drawer Combo 54018S - Cut-out: 25"h x 17½"w x 26"d

Doors and Drawers | Flush Mounted (5 Series)



Door/Drawer Combo w/ Platter Storage 53816SC - Cut-out: 18½"h x 36½"w x 26"d



Door/Drawer Combo 53810SC - Cut-out: 18½"h x 30"w x 26"d



Double Doors w/ Dual Drawers 53930SC-22 • Cut-out: 21"h x 30½"w x 20½"d



Double Doors w/ Tank Tray & Dual Drawers

53930SC-12 (w/o Louvers shown) 53930SC-12T (w/ Louvers) - Cut-out: 21"h x 30½"w x 20½"d



Electric Warming Drawer 53830-SW

- Cut-out: 14½"h x 32¼"w x 22"d
- Buffet Warming Accessory available for this unit; Model #: 23830-SW-CD



Large Utility Drawer 53830SC - Cut-out: 14%"h x 32¼"w x 22"d

Includes Utensil Bin



Single Door w/ Dual Drawers 53820SC-R (-L) • Cut-out: 21"h x 14½"w x 20½"d



Door w/ Tank Tray & Louvers 53820SC-TL (-TR) • Cut-out: 21"h x 14½"w x 20½"d



Trash Cabinet 53820TSC - Cut-out: 21"h x 14½"w x 19¼"d Includes two 3.25 gallon trash bins (1 black, 1 blue).



Single Drawer 53801SC • Cut-out: 5¼"h x 14½"w x 20½"d Includes Utensil Bin





Utensil Bin

Double Drawer 53802SC • Cut-out: 16"h x 14½"w x 20½"d Includes Utensil Bin



Triple Drawer 53803SC - Cut-out: 26¼"h x 14½"w x 20½"d Includes Utensil Bin





These 304 stainless steel doors and drawers feature outside mounting, double wall and square edge construction, a slim tubular stainless steel handle, and heavy-duty magnetic latch. A continuous rain guard protects from water getting into your custom enclosure. Available in a large variety of door and drawer configurations and styles.

Doors and Drawers | Select (3 Series)

Vertical Single Access Doors			
Model #	Hinge	Cut-out	
33920-SR	Right	21"h x 14½"w	
33920-SL	Left	21"h x 14½"w	
33924-SR	Right	25"h x 17½"w	
33924-SL	Left	25"h x 17½"w	



Model Shown: 33920-SR



Model Shown: 33924-SR

Horizontal Single Access Doors

Model #	Hinge	Cut-out
33914-SR	Right	15"h x 20½"w
33914-SL	Left	15"h x 20½"w
33917-SR	Right	18"h x 24½"w
33917-SL	Left	18"h x 24½"w



Model Shown: 33914-SR



Model Shown: 33917-SR

Double Access Doors

Model #	Cut-out
33930S	21"h x 30"w
33938S	16"h x 39"w



Model Shown: 33930S

Model Shown: 33938S

Doors and Drawers | Select (3 Series)



Door/Drawer Combo w/ Platter Storage 338165 - Cut-out: 18½"h x 36½"w x 26"d



Door/Drawer Combo 33810S - Cut-out: 18½"h x 30"w x 26"d



 Double Doors w/ Dual Drawers

 33930S-22

 • Cut-out:
 21"h x 30½"w x 20½"d



 Double Doors w/ Tank Tray

 & Dual Drawers

 33930S-12T (w/ Louvers shown)

 33930S-12 (w/o Louvers)

 - Cut-out:
 21"h x 30½" w x 20½"d



Door w/ Tank Tray & Louvers 33820-TSL (-TSR) - Cut-out: 21"h x 14½" w x 20½"d



Electric Warming Drawer 33830-SW

Cut-out: 13"h x 31"w x 20½"d
Buffet Warming Accessory available for this unit; Model #: 23830-SW-CD



Large Utility Drawer 33830-S - Cut-out: 13"h x 31"w x 20½"d - Includes Utensil Bin



Single Door w/ Dual Drawers 33820-SR (-SL) · Cut-out: 21"h x 14½"w x 20½"d



Single Access Door w/ Louvers 33920-1-SL (-SR) | • Cut-out: 21"h x 14½"w



Single Drawer 33801 • Cut-out: 5¼"h x 14½"w x 20½"d • Includes Utensil Bin



Double Drawer 33802

Cut-out: 16"h x 14½"w x 20½"d
Includes Utensil Bin



Triple Drawer 33803

Cut-out: 26¼"h x 14½"w x 20½"d
Includes Utensil Bin





Outside mounted with angled edges, the Legacy Doors and Drawers are made of 304 stainless steel and feature a slam latch for secure closure.

The Legacy doors and drawers are the most economical for builders and homeowners alike.

Doors and Drawers | Legacy (2 Series)



Model Shown: 23912-S

Horizontal Single Access Doors

Model #	Hinge	Cut-out
23912-S	Reversible	12½"h x 18½"w
23914-S	Reversible	14½"h x 20½"w
23917-S	Reversible	17½"h x 24½"w



Model Shown: 23920-S

Vertical Single Access Doors

Model #	Hinge	Cut-out
23918-S	Reversible	18½"h x 12½"w
23920-S	Reversible	20½"h x 14½"w
23924-S	Reversible	24½"h x 17½"w
23920-1-S*		20½"h x 14½"w

* Door includes louvers



Door w/ Tank Tray & Louvers 23920-1T-S - Cut-out: 20½"h x 14½"w x 20½"d



Double Access Doors 23930-S | • Cut-out: 20½"h x 30"w

-		6		6	
-	-	-			
-			-		
-		-	-		-

Louvered Stainless Steel Venting Panel 5510-01

• Cut-out: **5"h x 12¾"w**

Overall Panel Size: 6"h x 14"w



FIRE MAGIC[®] OUTDOOR GAS GRILL AND ACCESSORY WARRANTY HIGHLIGHTS*

Crafted with pride in the USA and constructed entirely of 304 stainless steel, Fire Magic[®] has been manufacturing the finest outdoor grills and accessories you can buy for over 80 years. Our warranty coverage reflects the quality materials and craftsmanship found in all Fire Magic[®] grills.

When investing in a grill, consider the assurance provided by the Fire Magic[®] warranty:

- Fire Magic[®] pays for first **two years** warranty labor allowance
- Fire Magic[®] pays for shipping warrantied replacement parts
- Fire Magic[®] pays for shipping warrantied defective parts back to the factory
- Fire Magic's[®] qualified technical service representatives are available 10 hours a day, 5 days a week to assist with questions, installation, and service

You will find the Fire Magic[®] warranty to be the best and most comprehensive in the industry.

LIFETIME WARRANTY

Cast stainless steel burners, Choice stainless steel u-shaped burners, Diamond Sear and rod stainless steel cooking grids, and stainless steel housings.

FIFTEEN (15) YEAR WARRANTY

Brass valves, inner liners, manifold assemblies, porcelain housings (including ovens and barbecue faces), and backburner assemblies (except ignition parts).

TEN (10) YEAR WARRANTY

Electric grills, stainless steel cooking grids and housings (excluding electronic components). Gourmet Griddles (except ignition system) are warranted for ten years.

FIVE (5) YEAR WARRANTY

Flavor grids, infrared burners in the grill, and Charcoal stainless steel grills (except for the charcoal pan, charcoal grid, thermometer and ash tray; which are warranted for one (1) year).

THREE (3) YEAR WARRANTY

Side burners and all other Fire Magic® grill components (except ignition and electronic parts).

ONE (1) YEAR WARRANTY

Ignition systems (except batteries), electronic components (including lights & thermometers) and grill accessories.

This warranty applies to the original purchaser with proof of purchase and to single family residential use only.

For additional information regarding this warranty, or to place a warranty claim contact your authorized Fire Magic® dealer.

*See full warranty for complete details.

All cut-out dimensions, images and diagrams are for reference purposes only. Fire Magic[®] reserves the right to change the information contained in this catalog without notice. Please refer to your instruction manual for the most up to date information specific to your product.

Lifestyle expert, chef and Fire Magic spokesperson Anna Rossi shares a moment with grill master Steven Raichlen.



FIREMAGIC

BUILT WITH PASSION. OWNED WITH PRIDE.

14724 East Proctor Ave., City of Industry, CA 91746 www.firemagicgrills.com



L-C1-00922 Rev. 00 - 2108101600